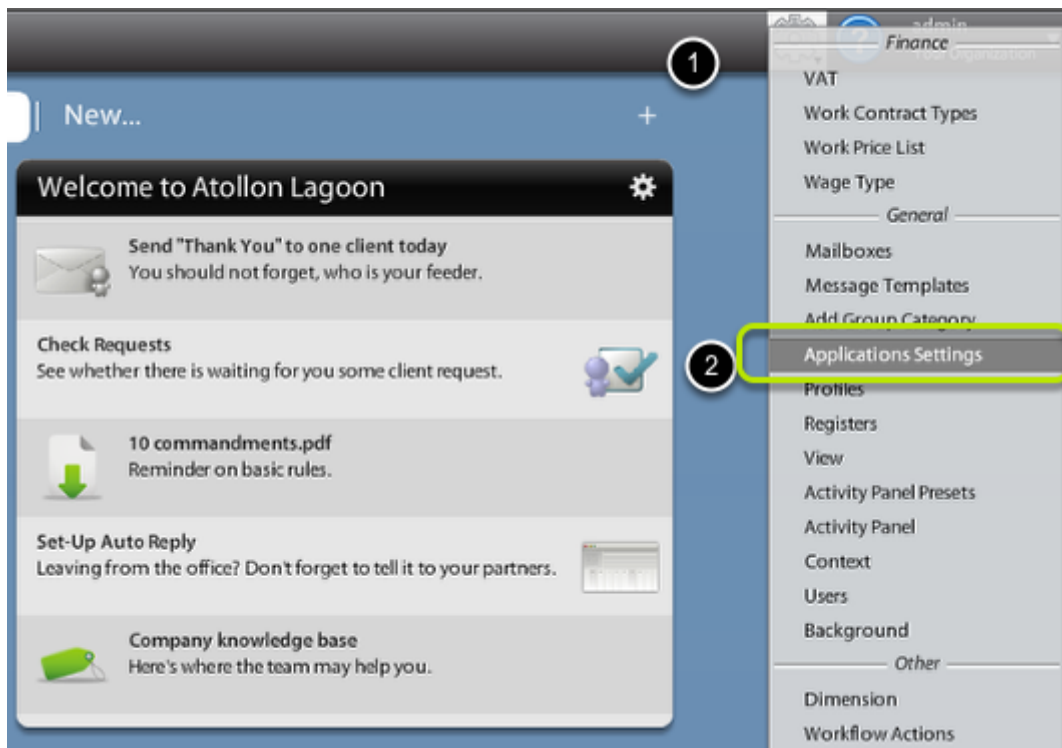


Applications and Toolbar Settings

Atollon allows you to set-up what applications users will see in the Application **Launcher** & what favourite applications would appear in the **Toolbar**.

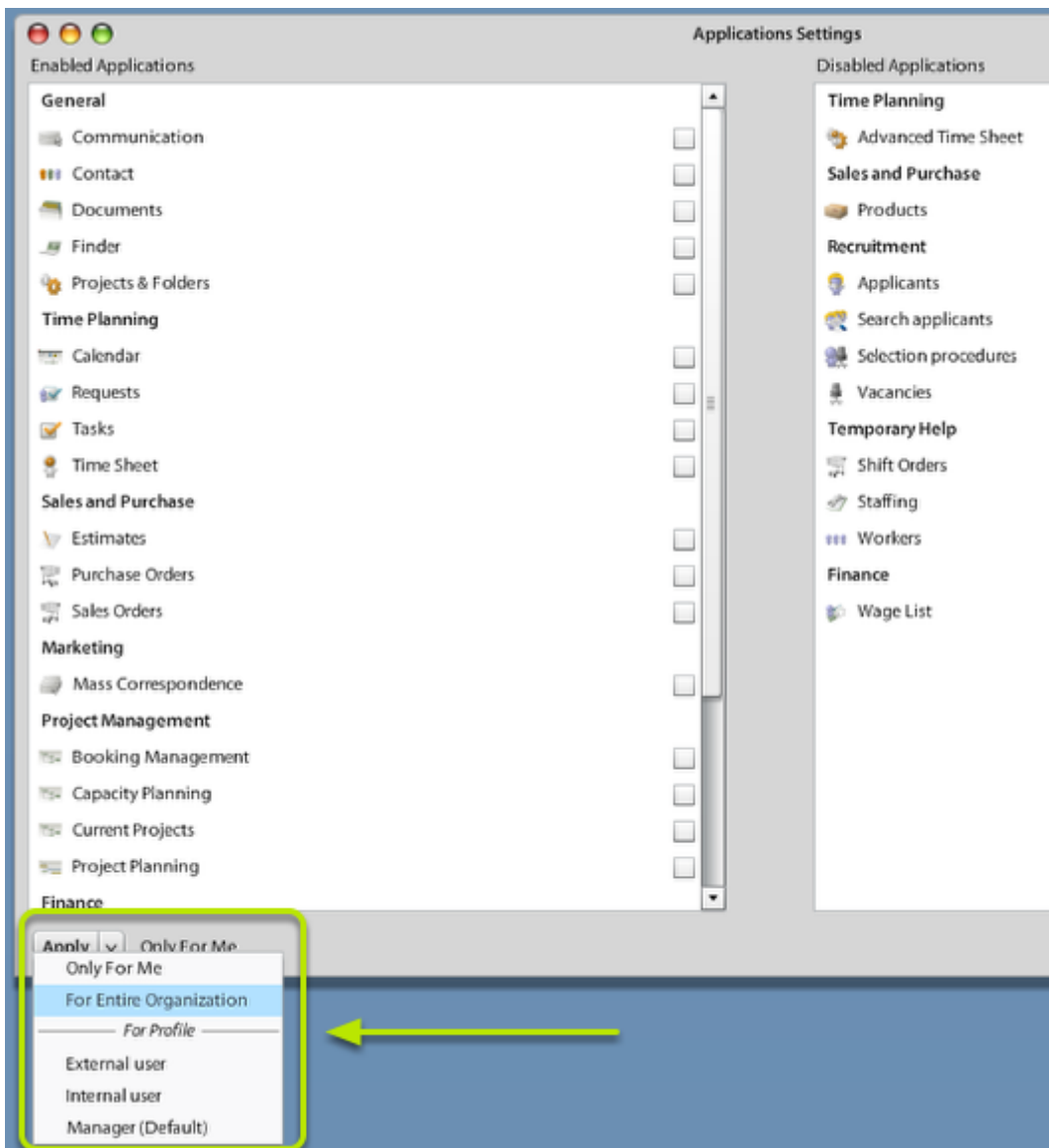
See below how to adjust the visibility of apps & set favourite apps.

Run Application Settings



In **Options & Tools** menu, find **Application Settings** under General section.

Choose who you are adjusting the settings for

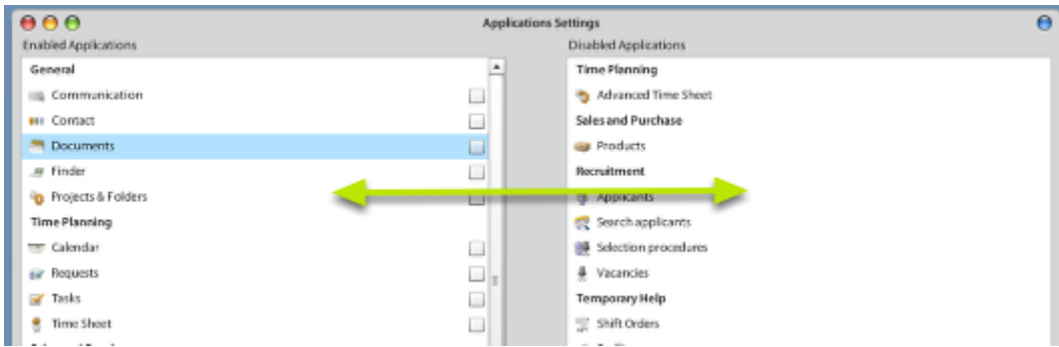


Using bottom combo field "Apply" you may select what users will be affected by **Application Settings**.

The options are:


- **Only For Me** - no other user than me will be affected
- **For Entire Organization** - all users from the organization will be affected (only once they don't have either personal or profile-based settings)
- **For Profile** (Internal, External, Manager, Consultant, etc.)- users belonging to the selected **User Profile** will use this setting of Applications visibility & Toolbar icons (only once they don't have their own personal settings)

Select Applications visible in Application Launcher



Simply by **Drag & Drop** select applications that will become **disabled** and what applications will stay **enabled**.

Select favourite Applications to place on Toolbar



Check which applications should be always displayed in application **Toolbar** ...

Revision #1

Created 21 March 2020 05:53:16 by Jan Safka

Updated 21 March 2020 06:31:24 by Jan Safka